

Miniature PCB Relay PE

form A (NO)

- 1 pole 5 A, 1 form C (CO) or 6A, 1 form A (NO) contact
- Cadmium-free contacts
- Sensitive coil 200mW
- Ambient temperature 85°C
- Low height 10.0mm
- Plastic materials according to IEC 60335-1 (domestic appliances)



Typical applications Industrial electronics, white goods, measurement and control



F0169-C

Approvals

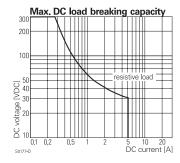
VDE Cert. No. 40011901, UL E214025 Technical data of approved types on request

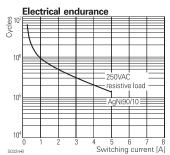
Contact Data	
Contact arrangement	1 form C (CO) or 1 form
Rated voltage	250VAC
Max. switching voltage	400VAC
Rated current	5A (CO - types)
	6A (NO - types)
Due al dia anna a stàitean ann	1050V/A (00 +

Breaking capacity max.	1250VA (CO - types)
-	1500VA (NO - types)
Contact material	AgNi 90/10, AgSnO ₂
Frequency of operation	
with/without load	360/72000 ops/h
Operate/release time	typ. 8/8ms
Bounce time, form A/form B	typ. 4/6ms

Contact ratings

Contact ratings				
Туре	Contact	Load	Cycles	
IEC 61810				
PE013	C (CO)	5A, 250VAC, cosφ=1, 85°C	30x10 ³	
PE014/PE015	C (CO)	5A, 250VAC, cosφ=1, 85°C	100x10 ³	
PE014	A (NO)	5A, 30VDC, 0ms, 85°C	100x10 ³	
PE015	A (NO)	1,5A, 30VDC, 900/h, 50% DF	100x10 ³	
PE034	A (NO)	6A, 250VAC, cosφ=1, 70°C	50x10 ³	
UL61810-1 (U	L 508)			
PE013	C (CO)	5A, 240VAC, resistive, 85°C	30x10 ³	
PE014/PE015	C (CO)	5A, 250VAC, resistive, 85°C	100x10 ³	
PE014	A (NO)	5A, 30VDC, resistive, 85°C	100x10 ³	
PE034	A (NO)	6A, 250VAC, resistive, 70°C	100x10 ³	
PE514	C (CO)	5A, 250VAC, resistive, 85°C	10x10 ³	





Mechanical endurance, DC coil

>15x10⁶ operations.

5 to 48 VDC

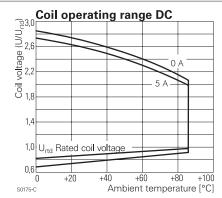
2

Coil Data

Coil voltage range Operative range, IEC 61810

Coil versions, DC coil

Coll vers	sions, DC co	11			
Coil	Rated	Operate	Release	Coil	Rated coil
code	voltage	voltage	voltage	resistance	power
	VDC	VDC	VDC	Ω±10%	mW
3	3	2.25	0.3	45	200
5	5	3.8	0.5	125	200
6	6	4.5	0.6	172	209
9	9	6.8	0.9	405	200
12	12	9.0	1.2	685	210
24	24	18.0	2.4	2725	211
48	48	36.0	4.8	10970	210



All figures are given for coil without pre-energization, at ambient temperature +23°C. Other coil voltages on request.

Insulation Data		
Initial dielectric strength		
between open contacts	1000V _{rms}	
between contact and coil	4000V _{rms}	
Initial insulation resistance		
open contact circuit	>10x10 ⁹ Ω	
coil-contact circuit	>10x10 ⁹ Ω	
Clearance/creepage		
between contact and coil	≥3.2/4mm	
Material group of insulation parts	Illa	

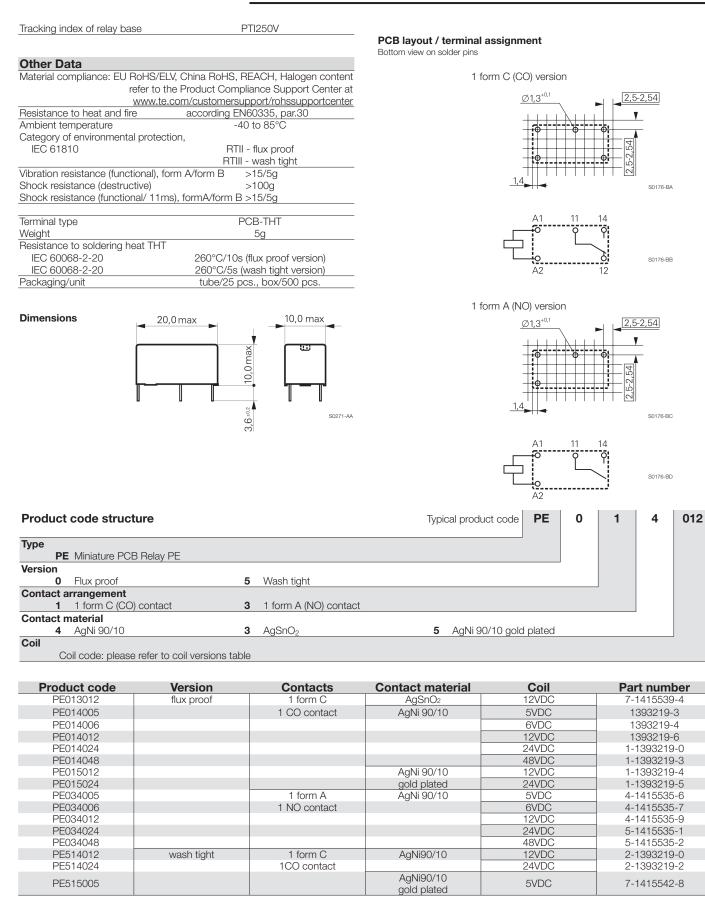
Datasheets and product specification according to IEC 61810-1 and to be used only together with the 'Definitions' section.

Datasheets and product data is subject to the terms of the disclaimer and all chapters of the 'Definitions' section, available at http://relays.te.com/definitions

Datasheets, product data, 'Definitions' section, application notes and all specifications are subject to change. 1



Miniature PCB Relay PE (Continued)



12-2021, Rev. 1221 www.te.com © 2015 Tyco Electronics Corporation, a TE Connectivity Ltd. company

2

Datasheets and product specification according to IEC 61810-1 and to be used only together with the 'Definitions' section.

Datasheets and product data is subject to the terms of the disclaimer and all chapters of the 'Definitions' section, available at http://relays.te.com/definitions

Datasheets, product data, 'Definitions' section, application notes and all specifications are subject to change.

Mouser Electronics

Authorized Distributor

Click to View Pricing, Inventory, Delivery & Lifecycle Information:

TE Connectivity: PE014024 PE014048